The Caspian



Elevation B | 2505 sq. ft.

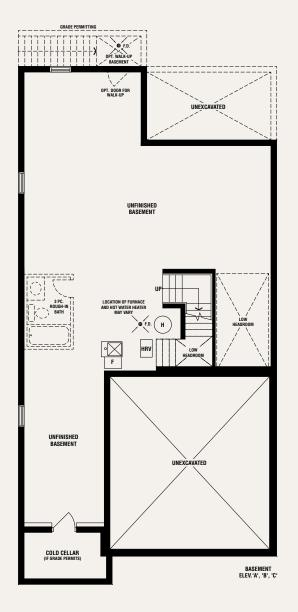
Elevation A | 2445 sq. ft.




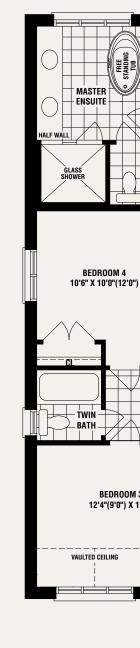


Elevation C | 2445 sq. ft.

The Caspian ELEV. A: 2445 SQ. FT. / ELEV. B: 2505 SQ. FT. / ELEV. C: 2445 SQ. FT.



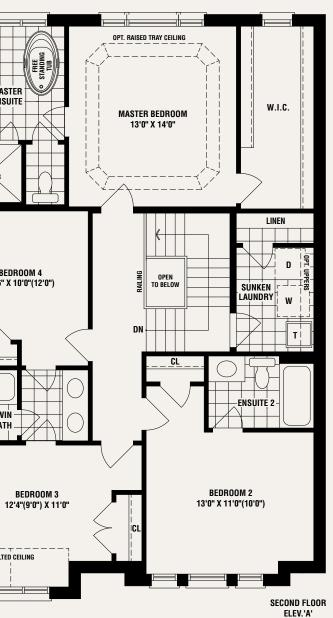






AVAILABLE **OPTIONS**


- Walk-up basement
- Raised tray ceiling in
- master bedroom






The floorplans and elevations shown are pre-construction plans and may be revised or improved as necessitated by architectural controls and the construction process. The measurements adhere to the rules and regulations of the TARION Warranty Corporation's official method for the calculation of floor area. Floorplan shown may not be depictive of your exact elevation. Actual usable floor space may vary from the stated floor area. Railings on front porch only where required by O.B.C. Locations of furnace, hot water tank, posts and beams may vary and are to be determined by Vendor and Architect. Purchasers shall be determined to accept the same. All images and renderings are artist concept only and subject to change. Side windows only if siting permits. Ask sales representative for more details. E. & O. E. .56-01

The Breton



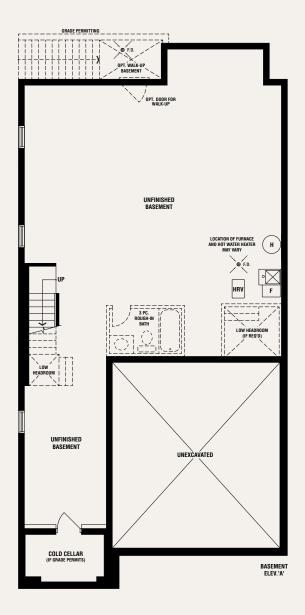
Elevation B | 2620 sq. ft.

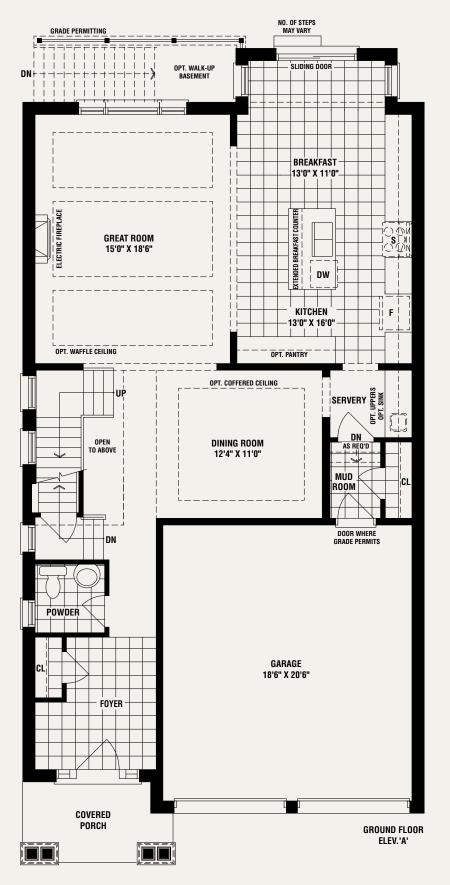
Elevation A | 2620 sq. ft.



Elevation C | 2655 sq. ft.

The Breton ELEV. A: 2620 SQ. FT. / ELEV. B: 2620 SQ. FT. / ELEV. C: 2655 SQ. FT.



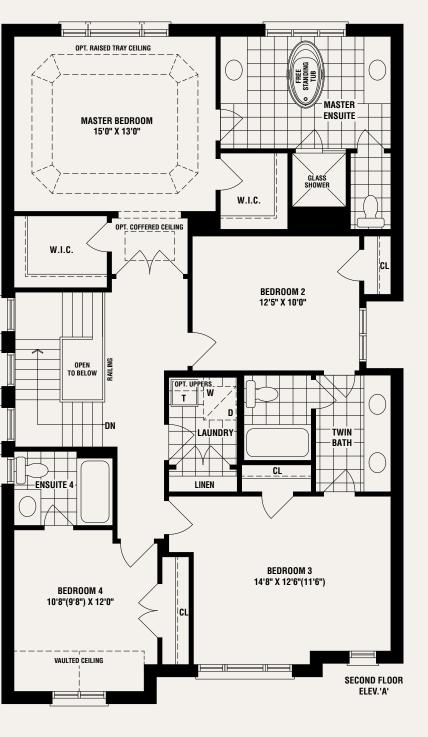




AVAILABLE **OPTIONS**

Walk-up basementRaised tray ceiling in

master bedroom



The floorplans and elevations shown are pre-construction plans and may be revised or improved as necessitated by architectural controls and the construction process. The measurements adhere to the rules and regulations of the TARION Warranty Corporation's official method for the calculation of floor area. Floorplan shown may not be depictive of your exact elevation. Actual usable floor space may vary from the stated floor area. Railings on front porch only where required by O.B.C. Locations of furnace, hot water tank, posts and beams may vary and are to be determined by Vendor and Architect. Purchasers shall be deemed to accept the same. All images and renderings are artist concept only and subject to change. Side windows only if siting permits. Ask sales representative for more details. E. & O. E. 36-02

The Highlander



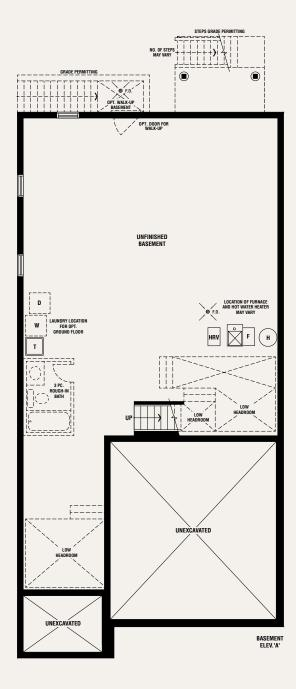
Elevation B | 2765 sq. ft.

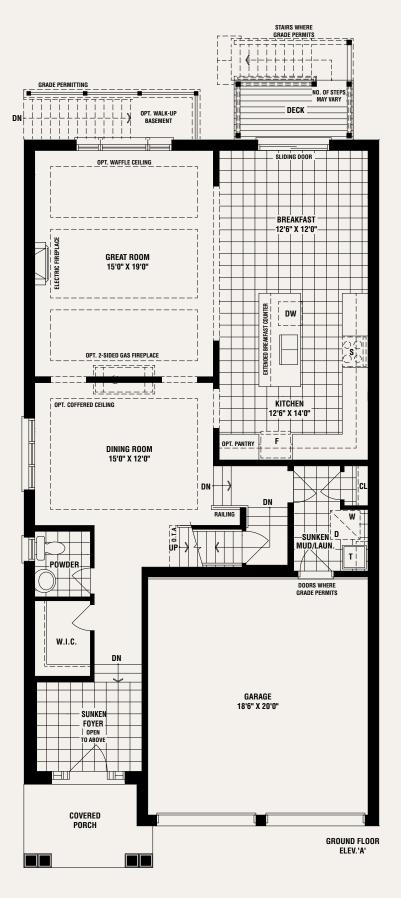
Elevation A | 2815 sq. ft.

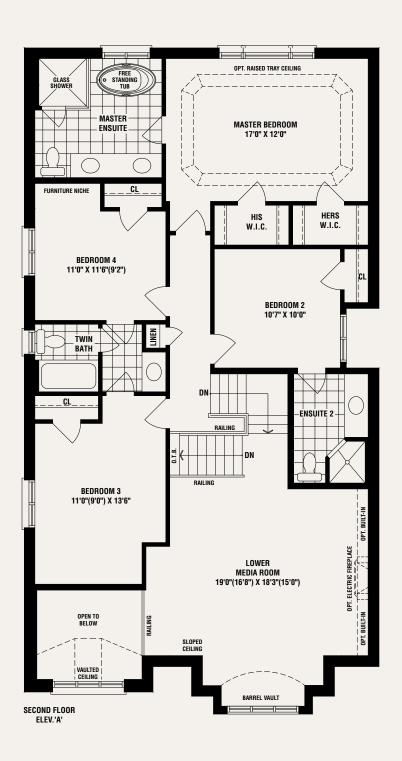


Elevation C | 2760 sq. ft.





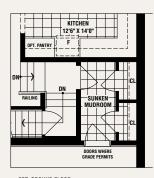




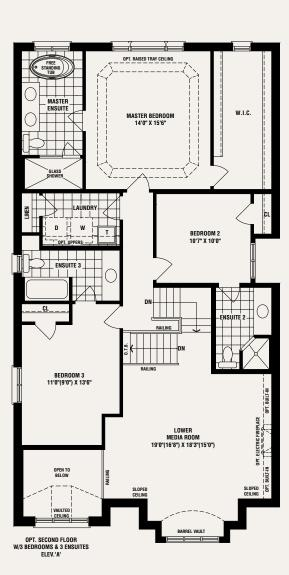


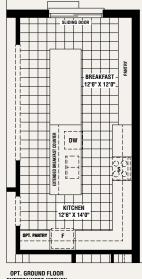
AVAILABLE **OPTIONS**

- Walk-up basementRaised tray ceiling in
- master bedroom
- Ground floor w/
- laundry in basement
- Second floor w/ 3 bedrooms & 3 ensuites
- Entertainer's kitchen



OPT. GROUND FLOOR W/LAUNDRY IN BASEMENT





OPT. GROUND FLOOR ENTERTAINERS KITCHEN ELEV. 'A', 'B' & 'C'

The floorplans and elevations shown are pre-construction plans and may be revised or improved as necessitated by architectural controls and the construction process. The measurements adhere to the rules and regulations of the TARION Warranty Corporation's official method for the calculation of floor area. Floorplan shown may not be depictive of your exact elevation. Actual usable floor space may vary from the stated floor area. Railings on front porch only where required by O.B.C. Locations of furnace, hot water tank, posts and beams may vary and are to be determined by Vendor and Architect. Purchasers shall be deemed to accept the same. All images and renderings are artist concept only and subject to change. Side windows only if siting permits. Ask sales representative for more details. E. & O. E. 36-03

The Shire



Elevation B | 2970 sq. ft.

Elevation C | 2955 sq. ft.

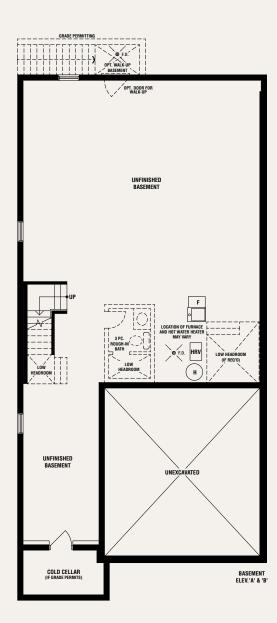





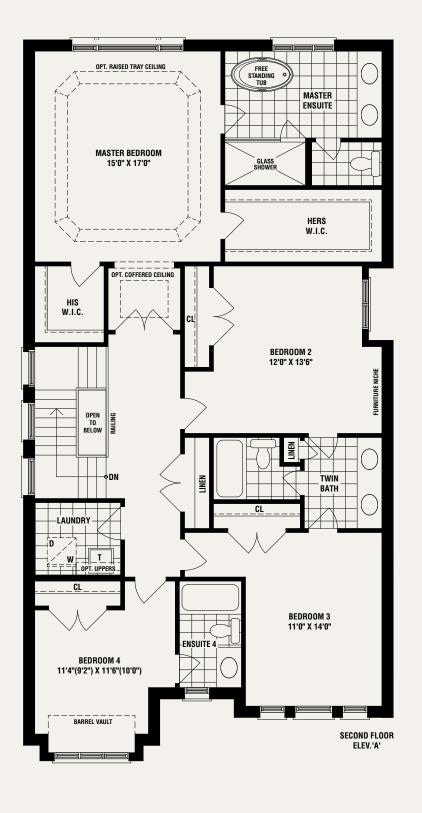


Elevation A | 2950 sq. ft.





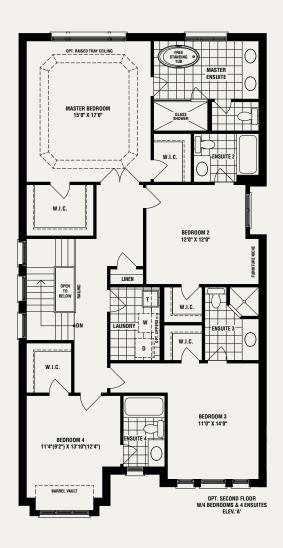






AVAILABLE OPTIONS

- Walk-up basementRaised tray ceiling in master bedroom
- Second floor w/
- 4 bedrooms, 4 ensuites



The floorplans and elevations shown are pre-construction plans and may be revised or improved as necessitated by architectural controls and the construction process. The measurements adhere to the rules and regulations of the TARION Warranty Corporation's official method for the calculation of floor area. Floorplan shown may not be depictive of your exact elevation. Actual usable floor space may vary from the stated floor area. Railings on front porch only where required by O.B.C. Locations of furnace, hot water tank, posts and beams may vary and are to be determined by Vendor and Architect. Purchasers shall be deemed to accept the same. All images and renderings are artist concept only and subject to change. Side windows only if siting permits. Ask sales representative for more details. E. & O.E. 36-04

The Clydesdale



Elevation B | 3684 sq. ft. (Includes 172 sq. ft. of Finished Area in Basement)

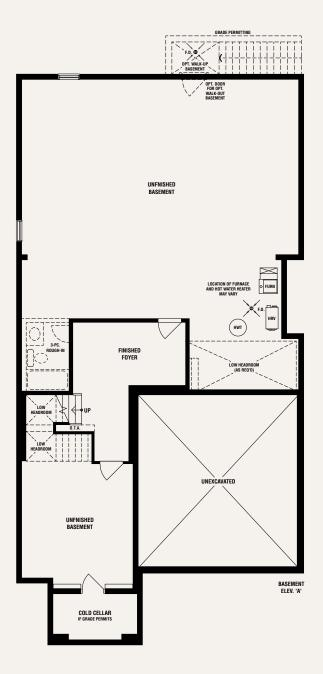
Elevation C | 3680 sq. ft. (Includes 172 sq. ft. of Finished Area in Basement)

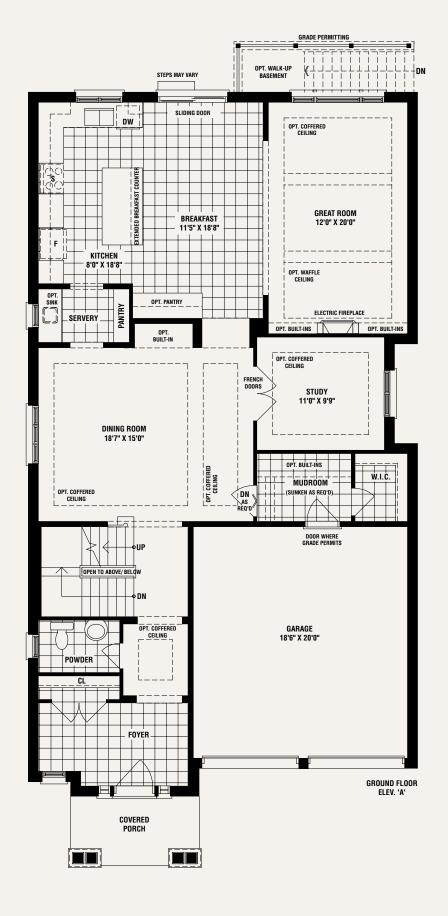
Elevation A | 3683 sq. ft. (Includes 172 sq. ft. of Finished Area in Basement)














AVAILABLE **OPTIONS**

Walk-up basementRaised tray ceiling in

master bedroom



The floorplans and elevations shown are pre-construction plans and may be revised or improved as necessitated by architectural controls and the construction process. The measurements adhere to the rules and regulations of the TARION Warranty Corporation's official method for the calculation of floor area. Floorplan shown may not be depictive of your exact elevation. Actual usable floor space may vary from the stated floor area. Railings on front porch only where required by O.B.C. Locations of furnace, hot water tank, posts and beams may vary and are to be determined by Vendor and Architect. Purchasers shall be deemed to accept the same. All images and renderings are artist concept only and subject to change. Side windows only if siting permits. Ask sales representative for more details. E. & O. E. 40-03

The Colorado



Elevation B | 3536 sq. ft. (Includes 217 sq. ft. of Finished Area in Basement)

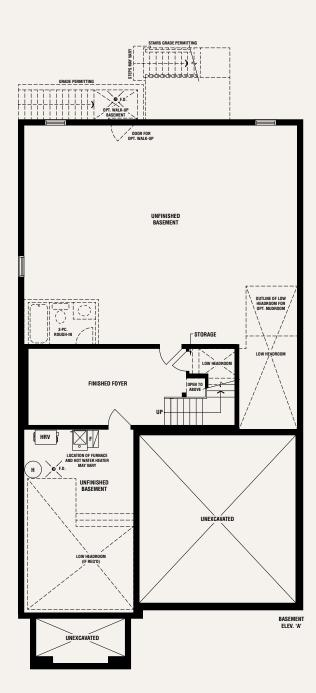
Elevation C | 3516 sq. ft. (Includes 217 sq. ft. of Finished Area in Basement)

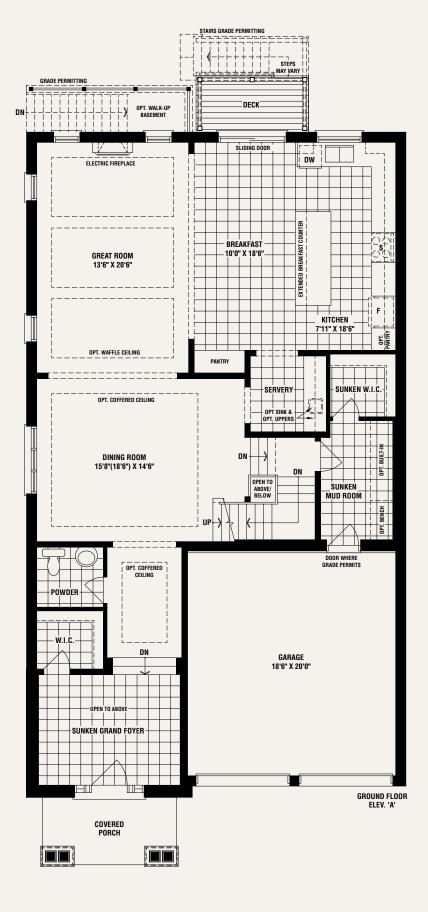
Elevation A | 3543 sq. ft. (Includes 217 sq. ft. of Finished Area in Basement)

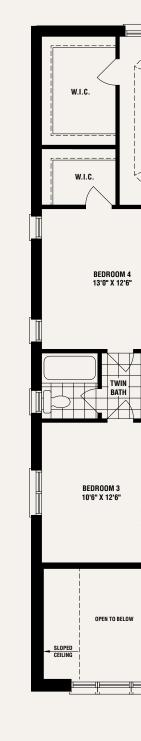




The Colorado ELEV. A: 3543 SQ. FT. / ELEV. B: 3536 SQ. FT. / ELEV. C: 3516 SQ. FT. Includes 217 sq. ft. of Finished Area in Basement



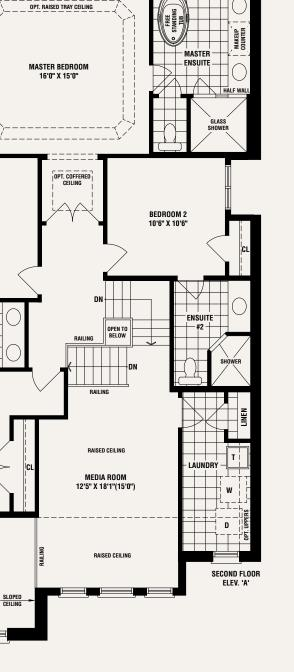






AVAILABLE **OPTIONS**

- Walk-up basement
- Raised tray ceiling in master bedroom
- Walk-in pantry





The floorplans and elevations shown are pre-construction plans and may be revised or improved as necessitated by architectural controls and the construction process. The measurements adhere to the rules and regulations of the TARION Warranty Corporation's official method for the calculation of floor area. Floorplan shown may not be depictive of your exact elevation. Actual usable floor space may vary from the stated floor area. Railings on front porch only where required by O.B.C. Locations of furnace, hot water tank, posts and beams may vary and are to be determined by Vendor and Architect. Purchasers shall be deemed to accept the same. All images and renderings are artist concept only and subject to change. Side windows only if siting permits. Ask sales representative for more details. E. & O. E. 40-02

The Suffolk



Elevation B | 3260 sq. ft. (Includes 204 sq. ft. of Finished Area in Basement)

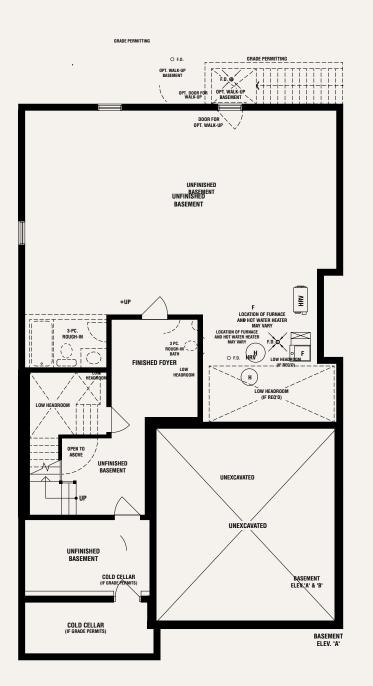
Elevation C | 3252 sq. ft. (Includes 204 sq. ft. of Finished Area in Basement)

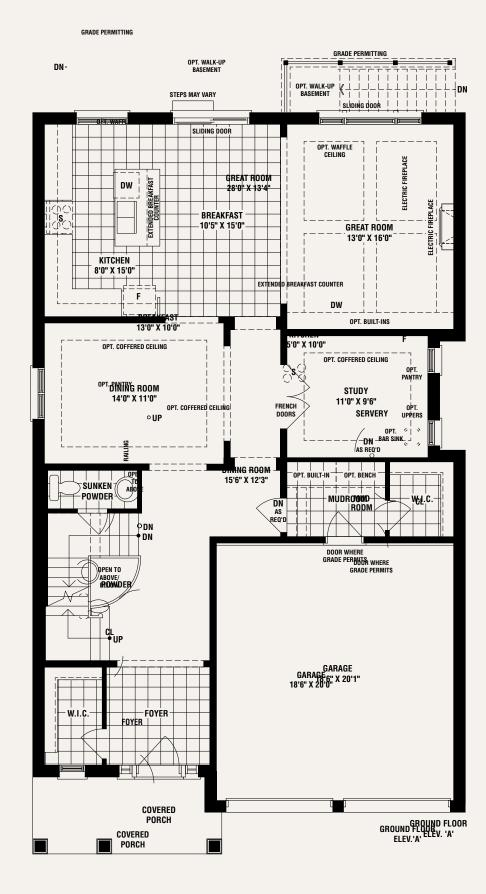
Elevation A | 3269 sq. ft. (Includes 204 sq. ft. of Finished Area in Basement)

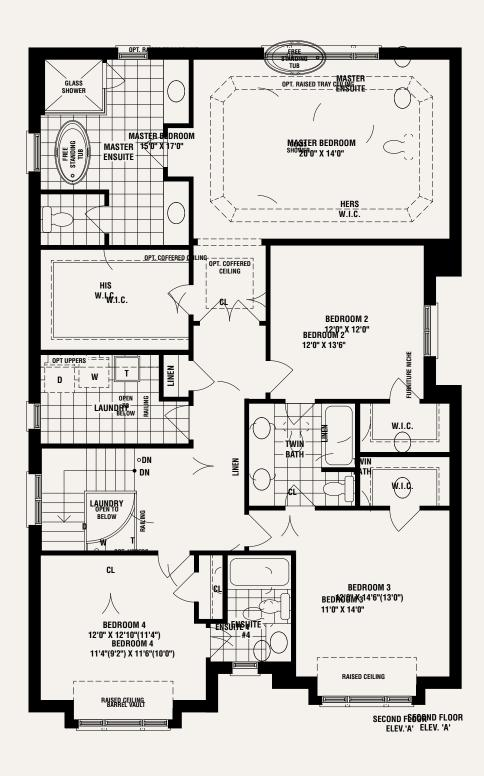








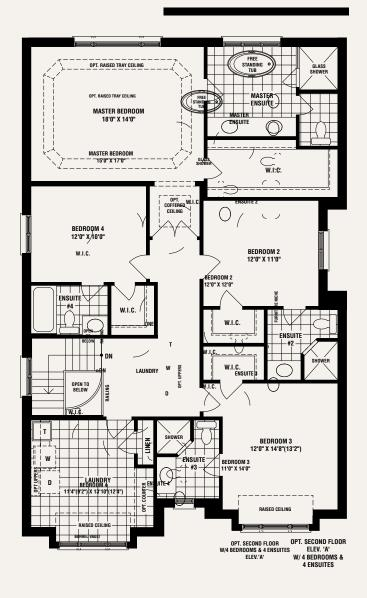







AVAILABLE **OPTIONS**

- Walk-up basementRaised tray ceiling in
- master bedroom • Second floor w/
- 4 bedrooms, 4 ensuites



The floorplans and elevations shown are pre-construction plans and may be revised or improved as necessitated by architectural controls and the construction process. The measurements adhere to the rules and regulations of the TARION Warranty Corporation's official method for the calculation of floor area. Floorplan shown may not be depictive of your exact elevation. Actual usable floor space may vary from the stated floor area. Railings on front porch only where required by O.B.C. Locations of furnace, hot water tank, posts and beams may vary and are to be determined by Vendor and Architect. Purchasers shall be determined to accept the same. All images and renderings are artist concept only and subject to change. Side windows only if siting permits. Ask sales representative for more details. E, & O. E. 40-01

The Classic Townhome Collection





The Konik

The Santa Cruz The Henson The Senner

The Santa Cruz The Henson The Senner

The Konik

The Konik

The Classic Townhome Collection

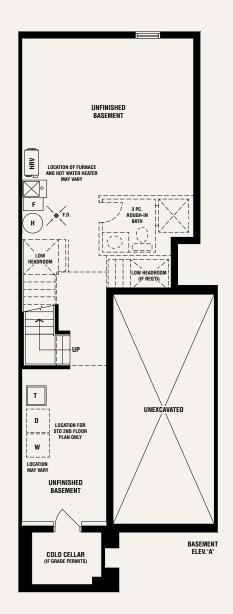


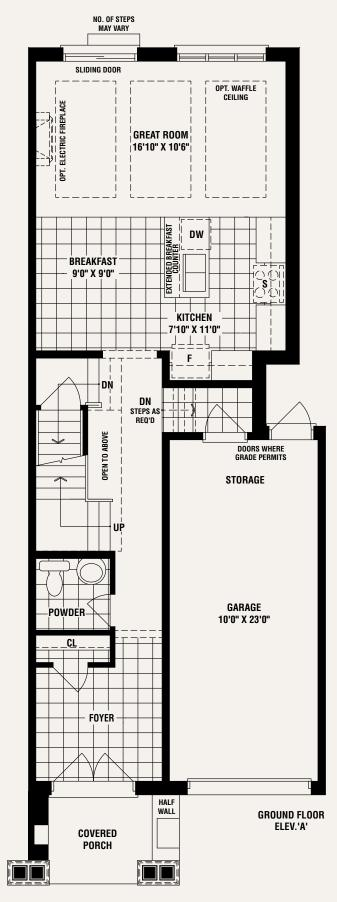
The Santa Cruz The Henson The Senner

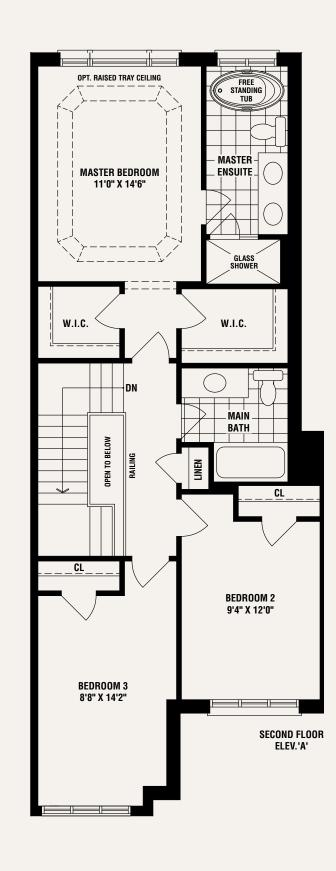
The Santa Cruz The Henson The Senner

The Konik

The Santa Cruz 3 BEDROOM / 3 BATHROOM ELEV. A: 1590 SQ. FT. / ELEV. B: 1610 SQ. FT.





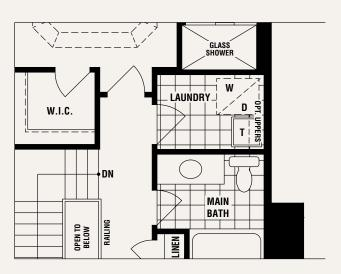


20' Classic Townhome

AVAILABLE **OPTIONS**

• Raised tray ceiling in master bedroom

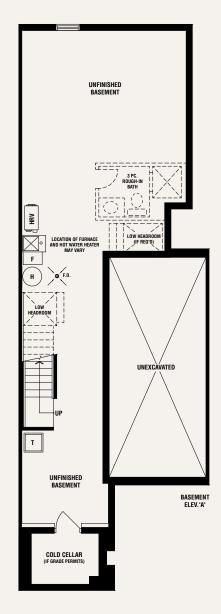
• Second floor laundry

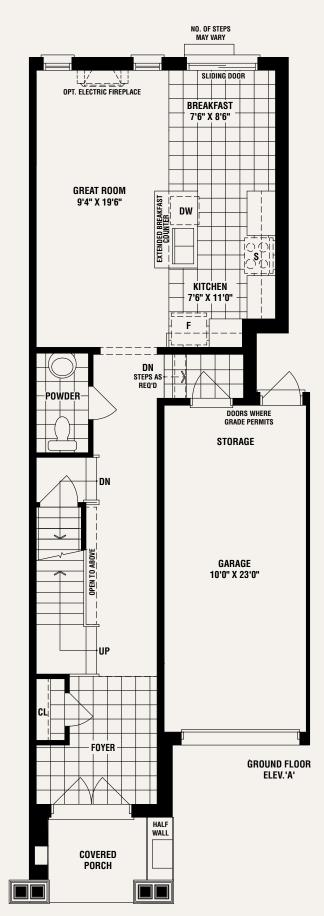


OPT. PART. SECOND FLOOR W/LAUNDRY ROOM

The floorplans and elevations shown are pre-construction plans and may be revised or improved as necessitated by architectural controls and the construction process. The measurements adhere to the rules and regulations of the TARION Warranty Corporation's official method for the calculation of floor area. Floorplan shown may not be depictive of your exact elevation. Actual usable floor space may vary from the stated floor area. Railings on front porch only where required by O.B.C. Locations of furnace, hot water tank, posts and beams may vary and are to be determined by Vendor and Architect. Purchasers shall be determined to accept the same. All images and renderings are artist concept only and subject to change. Side windows only if siting permits. Ask sales representative for more details. E. & O. E. C.T-OI



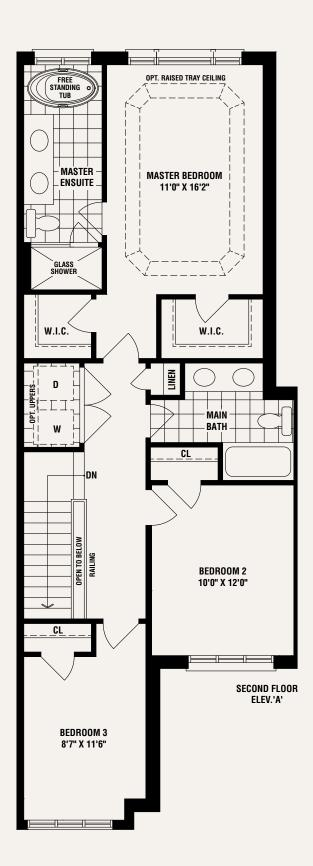




20' Classic Townhome

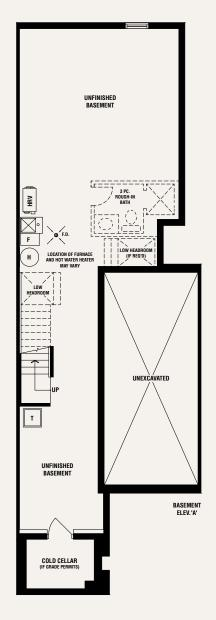
AVAILABLE OPTION

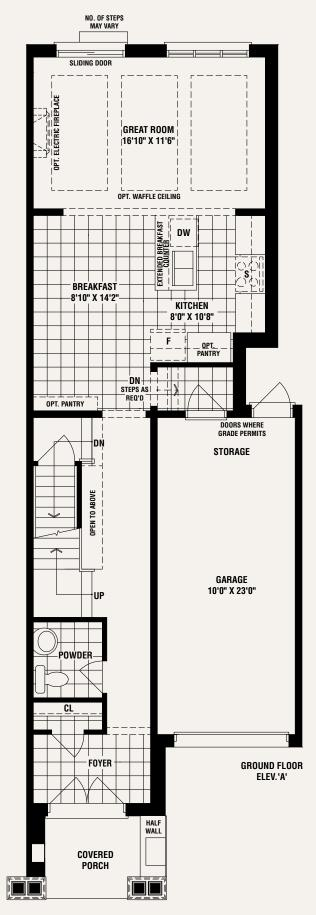
• Raised tray ceiling in master bedroom



The floorplans and elevations shown are pre-construction plans and may be revised or improved as necessitated by architectural controls and the construction process. The measurements adhere to the rules and regulations of the TARION Warranty Corporation's official method for the calculation of floor area. Floorplan shown may not be depictive of your exact elevation. Actual usable floor space may vary from the stated floor area. Railings on front porch only where required by O.B.C. Locations of furnace, hot water tank, posts and beams may vary and are to be determined by Vendor and Architect. Purchasers shall be deemed to accept the same. All images and renderings are artist concept only and subject to change. Side windows only if siting permits. Ask sales representative for more details. E. & O. E. CT-O





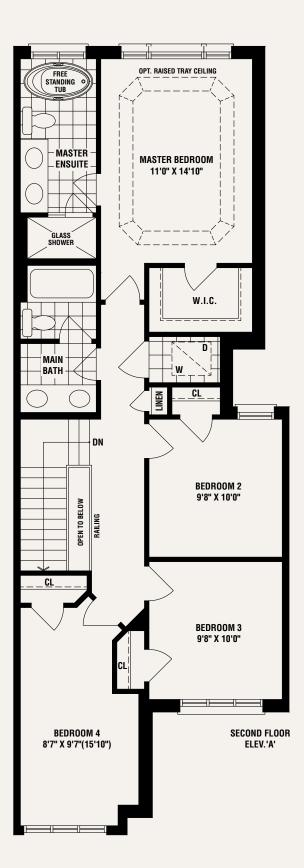


The floorplans and elevations shown are pre-construction plans and may be revised or improved as necessitated by architectural controls and the construction process. The measurements adhere to the rules and regulations of the TARION Warranty Corporation's official method for the calculation of floor area. Floorplan shown may not be depictive of your exact elevation. Actual usable floor space may vary from the stated floor area. Railings on front porch only where required by O.B.C. Locations of furnace, hot water tank, posts and beams may vary and are to be determined by Vendor and Architect. Purchasers shall be deemed to accept the same. All images and renderings are artist concept only and subject to change. Side windows only if siting permits. Ask sales representative for more details. E. & O. E. C.T-O'

20' Classic Townhome

AVAILABLE OPTION

• Raised tray ceiling in master bedroom



The Classic Townhome Collection





The Konik

The Santa Cruz The Henson The Senner

The Santa Cruz The Henson The Senner

The Konik

The Konik

The Classic Townhome Collection



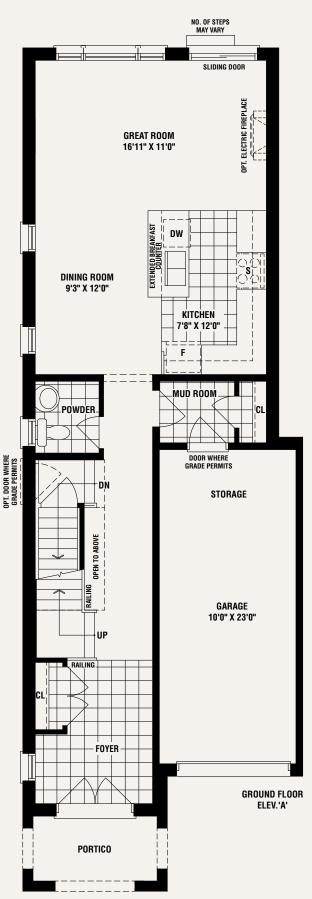
The Santa Cruz The Henson The Senner

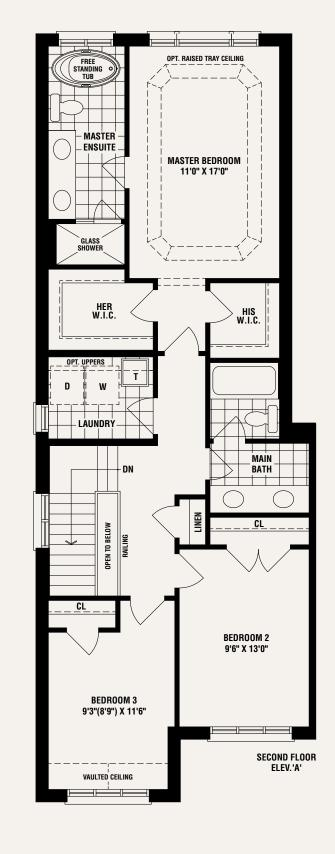
The Santa Cruz The Henson The Senner

The Konik

The Konik (End Unit) 3 (OPT. 4) BEDROOM / 3 BATHROOM ELEV. A: 1870 SQ. FT. / ELEV. B: 1870 SQ. FT.

UNFINISHED BASEMENT | FOR OPT. 2ND || FLOOR PLAN F = = = = = 3 PC. Rough-in Bath F.D.
LOCATION OF FURNACE
AND HOT WATER HEATEP
MAY VARY LOW HEADROOM $\overline{}$ UNFINISHED BASEMENT BASEMENT ELEV.'A' COLD CELLAR (IF GRADE PERMITS)





20' Classic Townhome

AVAILABLE **OPTIONS**

- Raised tray ceiling in master bedroom
- 2nd floor w/ 4th bedroom
- Side door (grade permitting)



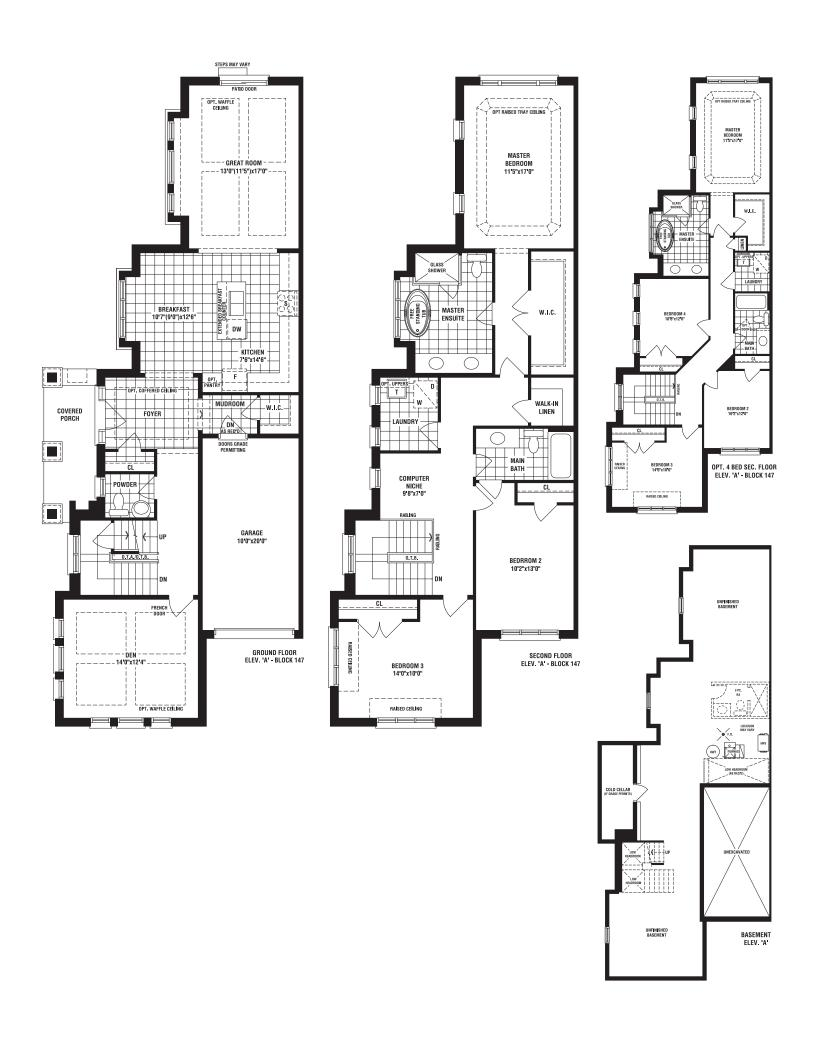
The floorplans and elevations shown are pre-construction plans and may be revised or improved as necessitated by architectural controls and the construction process. The measurements adhere to the rules and regulations of the TARION Warranty Corporation's official method for the calculation of floor area. Floorplan shown may not be depictive of your exact elevation. Actual usable floor space may vary from the stated floor area. Railings on front porch only where required by O.B.C. Locations of furnace, hot water tank, posts and beams may vary and are to be determined by Vendor and Architect. Purchasers shall be deemed to accept the same. All images and renderings are artist concept only and subject to change. Side windows only if siting permits. Ask sales representative for more details. E. & O. E. C. T-O4



SCHEDULE 'F'



THE VIRGINIA (MOD UNIT) ELEV. A 2340 SQ. FT.




PURCHASER'S INITIALS

VENDOR'S INITIALS

The floor plans and elevations shown are pre-construction and may be revised or improved as necessitated by architectural controls and the construction process. The measurements adhere to the rules and regulations of the TARION Warranty Corporation's official method for the calculation of floor area. Actual useable floor space may vary from the stated floor area, as they include OTB areas. All renderings are artist's concept, "Colour packages may vary slightly from renderings. Refer to sales representative for details. E. & O. E. CT-05 MOD

The Dual Entry Collection



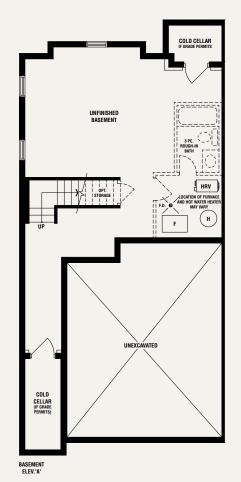
The Banker

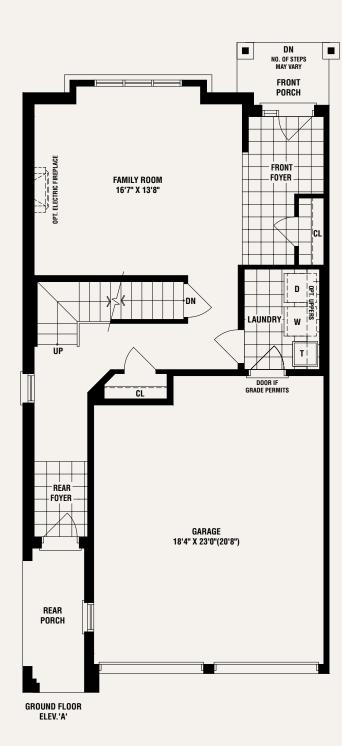
The Cumberland

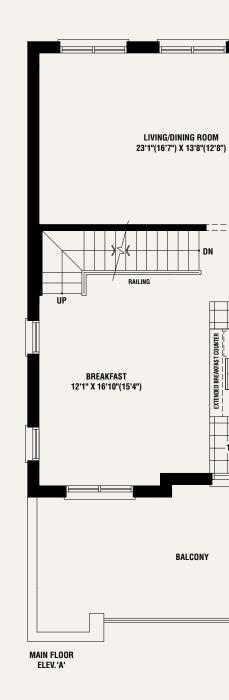
The Cumberland

The Banker







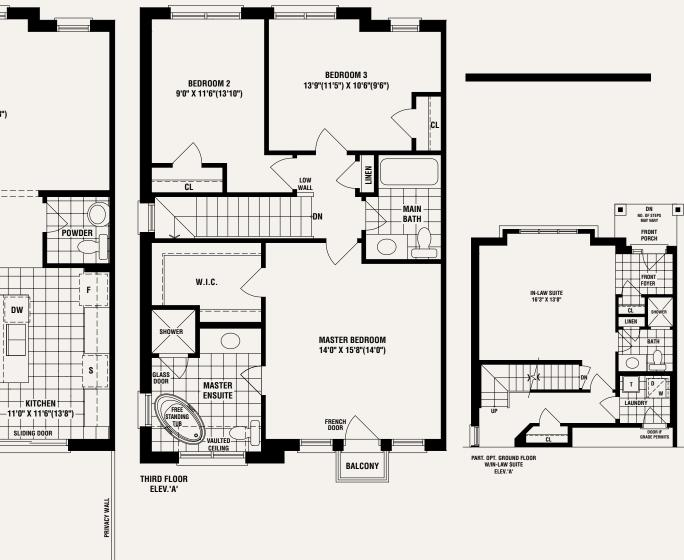


The floorplans and elevations shown are pre-construction plans and may be revised or improved as necessitated by architectural controls and the construction process. The measurements adhere to the rules and regulations of the TARION Warranty Corporation's official method for the calculation of floor area. Floorplan shown may not be depictive of your exact elevation. Actual usable floor space may vary from the stated floor area. Railings on front porch only where required by O.B.C. Locations of furnace, hot water tank, posts and beams may vary and are to be determined by Vendor and Architect. Purchasers shall be deemed to accept the same. All images and renderings are artist concept only and subject to change. Side windows only if siting permits. Ask sales representative for more details. E. & O. E. DF-02


Dual Entry Collection



• In-law suite



The Dual Entry Collection



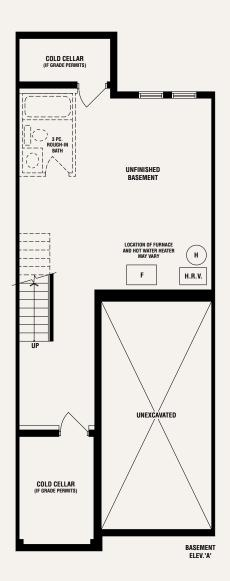
The Banker

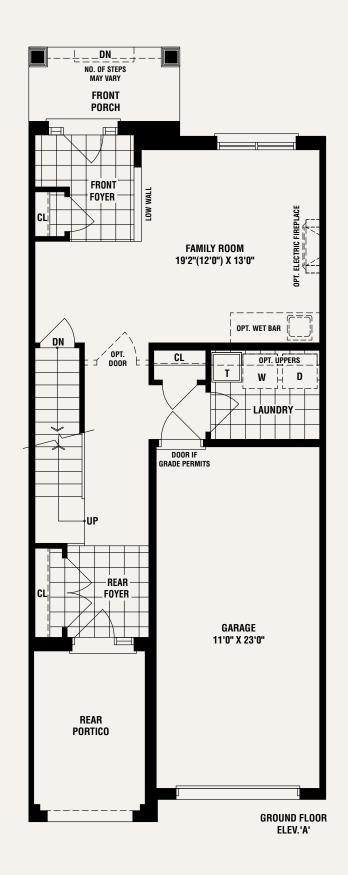
The Cumberland

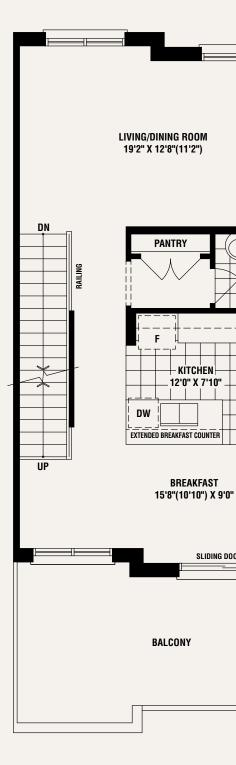
The Cumberland

The Banker

The Cumberland 3 (OPT. 4) BEDROOM / 3 (OPT. 4) BATHROOM ELEV. A: 1950 SQ. FT.

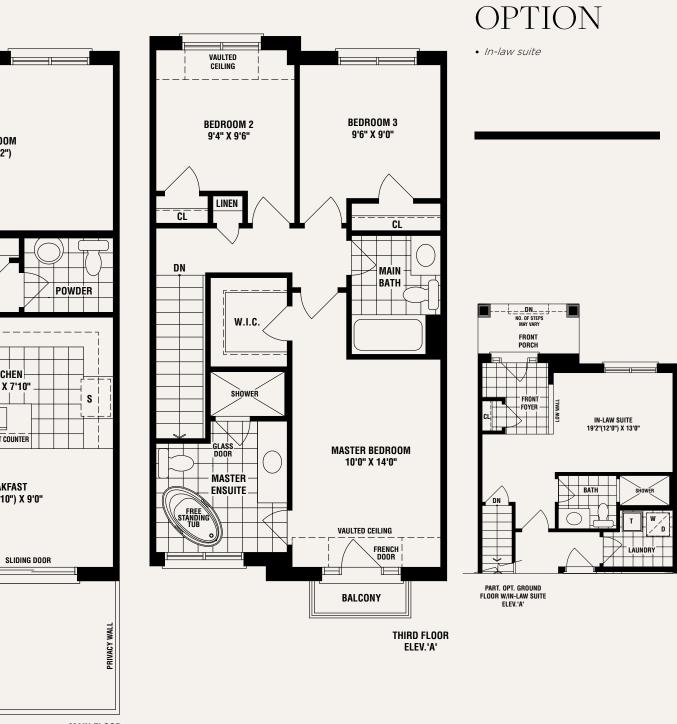






Dual Entry Collection

AVAILABLE



MAIN FLOOR ELEV.'A'

The floorplans and elevations shown are pre-construction plans and may be revised or improved as necessitated by architectural controls and the construction process. The measurements adhere to the rules and regulations of the TARION Warranty Corporation's official method for the calculation of floor area. Floorplan shown may not be depictive of your exact elevation. Actual usable floor space may vary from the stated floor area. Railings on front porch only where required by O.B.C. Locations of furnace, hot water tank, posts and beams may vary and are to be determined by Vendor and Architect. Purchasers shall be deemed to accept the same. All images and renderings are artist concept only and subject to change. Side windows only if siting permits. Ask sales representative for more details. E. & O. E. DF-OI